

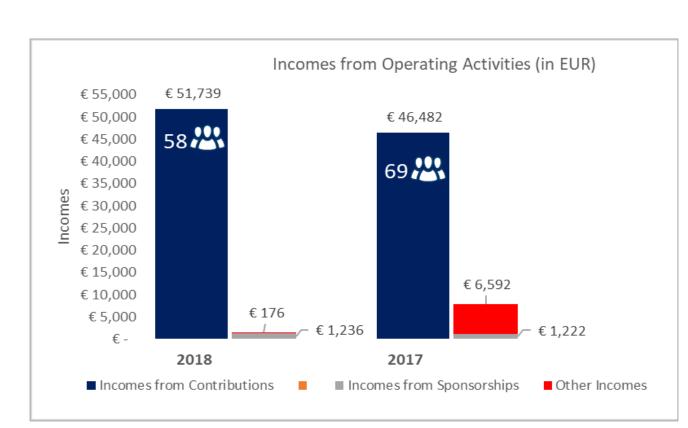
# ASAMBLEJA E PËRGJITHSHME

02 Tetor 2019 Tirana, Albania

#### Total Income from Operating Activities (in EUR)

Years	2018		2	2017
Incomes from Contributions	€	51,739	€	46,482
Incomes from Sponsorships	€	1,236	€	1,222
Other Incomes	€	176	€	6,592
Total income	€	53,151	€	54,296

During 2018 we had an increase on the membership fees due to increase of high-fee contributor members.





### **INCOME FROM MEMBERSHIP (IN EUR)**

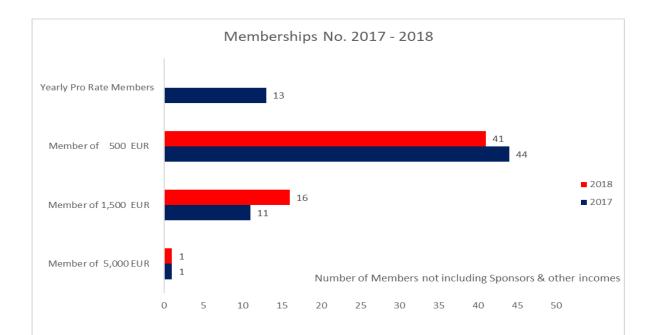
#### Income from Membership (in EUR)

Year 2018

Year 2017

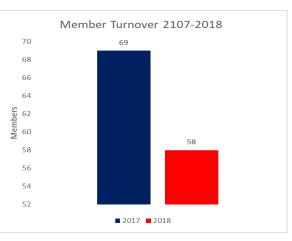
Membership Plans	Members		Fee		Total	Members		Fee		Total
Member of 5,000 EUR	1	€	5,000	€	5,000	1	€	5,000	€	5,000
Member of 3,000 EUR	-	€	3,000	€	-	-	€	3,000	€	-
Member of 1,500 EUR	16	€	1,500	€	24,000	11	€	1,500	€	16,500
Member of 500 EUR	41	€	500	€	20,500	44	€	500	€	22,000
Yearly Pro Rate Members						13			€	2,280
Exchange rate translation impact				€	2,239				€	702
Total	58				51,739	69			€	46,482

During 2018 we had an increase on the membership fee due to increase of high fee contributor members.



Members as per year end 2017 New members during 2018 Members that left during 2018 Members as per year end 2018

No. Anetareve				
69				
15				
26				
58				





Incomes per Currency		2017		2018	Loss From Exch Rate
Incomes from Contributions in EUR	€	46,482	€	51,739	
Average Factual Yearly Exchange Rate		134.13		127.58	
Incomes from Contributions in ALL		6,234,645		6,600,820	338,948
Cash At Banks as of 31.12.		2017		2018	Loss From Exch Rate
Balance of Cash at Banks in Euro as of 31.12.	€	32,353	€	33,469	
Exchange Rate as of 31.12.		132.95		123.42	
Incomes from Contributions in ALL		4,301,338		4,130,741	318,960

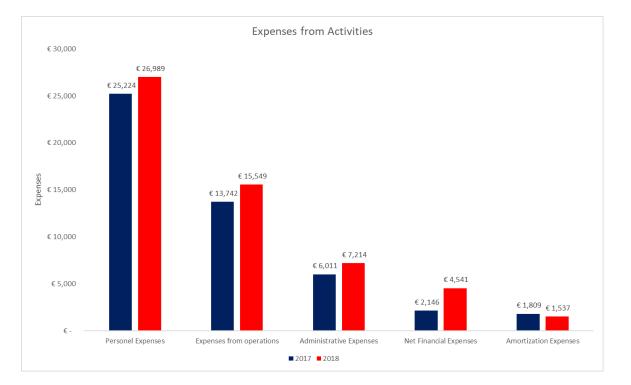
During 2018 the chamber had a negative financial impact due to exchange rate.

Our contribution are recived in Euro and during 2018 Euro had a significative decrease versus Lek.

The total Net impact from exchange rate on our financial was 509,159 Leke



### **EXPENSES FROM ACTIVITIES**



2018 % vs Tot

48%

28%

13%

8%

3%

3,443,304

1,983,910

920,039

579,336

196,121

7,122,710

Years		2018		2017
Personnel Expenses	€	26,989	€	25,224
Expenses from operations	€	15,549	€	13,742
Administrative Expenses	€	7,214	€	6,011
Net Financial Expenses	€	4,541	€	2,146
Amortization Expenses	€	1,537	€	1,809
Total Expenses	€	55,830	€	48,932

Expenses are in line with the budgeted activity of the chamber and commerce

There are No significant change on expenses performed during the year compared to previous year.



Years

Personel Expenses

Expenses from operations

Administrative Expenses

Net Financial Expenses

**Amortization Expenses** 

**Total Incomes** 

59,908

140,666

113,841

291,598

46,570

559,443

Diff % e Diff

2%

8%

14%

101%

-19%

2017 % vs Tot

52%

28%

12%

4%

4% -

3,383,396

1,843,244

806,198

287,738

242,691

6,563,267



	in LEK at 31 December 2018	in LEK at 31 December 2017
Balance of funds carried forward	4,577,125	3,857,635
Funds received from membership	6,600,820	6,234,645
Funds received from sponsorship	157,660	163,956
Funds received from others	22,500	884,156
Funds received from CCIFA during the period	6,780,980	7,282,757
Deduct: Expenses for the period Jan-Dec 2018	(7,122,710)	(6,563,267)
Exchange rate differences	· · · ·	
Total Expenses for 2018	(7,122,710)	(6,563,267)
Current year Balance of funds	- 341,730	719,490
TOTAL Fund Balance as on 31 December 2018	4,235,395	4,577,125
Equivalent Amount in Euro	34,317	34,428

The Balance of Funds at the end of 2018 has remained unchanged compared to previous year.

This balance represent approx. 60% of the chamber yearly expenses.



## **LETS WORK TOGETHER TO INCREASE OUR CHAMBER:**

- Pay Your Contribution In Time
- Commit To Bring One Friend To The Chamber



# **THANK YOU**